

District 41 21st Century Academic Initiative Achievement Update 9/22/14

GLEN ELLYN SCHOOL DISTRICT 41



ISAT/MAP Tests

- The Illinois Standards Achievement Test (ISAT) measures individual student achievement relative to the Illinois Learning Standards. The results give parents, teachers, and schools *one measure* of student learning and school performance. (2013 test included 10 – 20% common core aligned questions; 2014 test 100% aligned. Last year for the ISAT test)
- The Measures of Academic Progress (MAP) test is a common core-aligned computerized, adaptive test that reflects the instructional level of each student and measures growth over time, independent of grade level or age. The results give parents, teachers, and schools an additional *measure* of student learning.

Data in the tables show the percentage of District 41 students meeting or exceeding state standards in reading, math and science compared to the state scores.

2014 ISAT Performance - Reading				
Grade	D41	State		
	% of Meets/Exceeds	% of Meets/Exceeds		
3	70.6	55.3		
4	70.3	56.4		
5	75.8	58.2		
6	78.3	57.3		
7	81.7	59.4		
8	81.1	56.3		

2014 ISAT Performance - Math

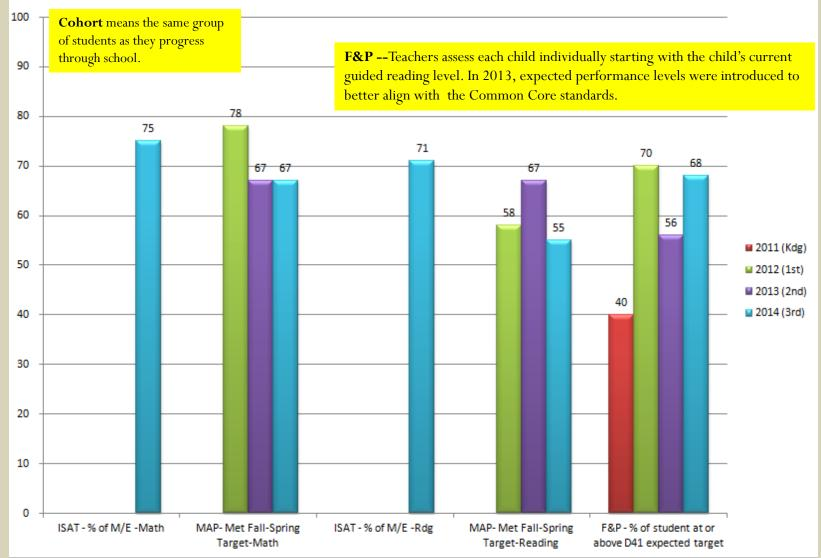
Grade	D41	State
	% of Meets/Exceeds	% of Meets/Exceeds
3	75.0	55.6
4	84.9	63.5
5	89.7	64.4
6	82.1	60.1
7	84.6	57.7
8	85.7	59.9

2014 ISAT Performance - Science

Grade	D41 % of Meets/Exceeds	State % of Meets/Exceeds
4	93.5	76.3
7	94.5	79.9

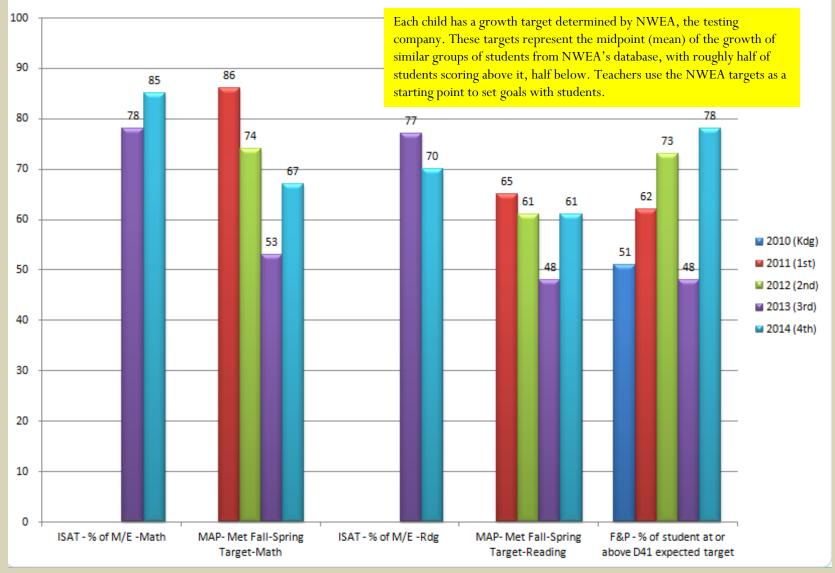
3

Current 4th Grade - Class of 2019



New ISAT cut scores and D41 F&P expectations were introduced in school year 2013

Current 5th Grade - Class of 2018

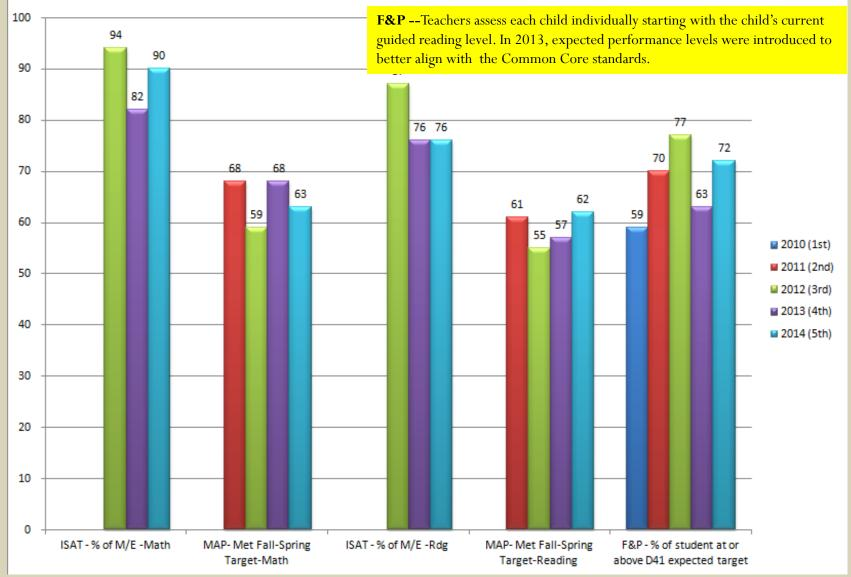


New ISAT cut scores and D41 F&P

expectations were introduced in school year 2013

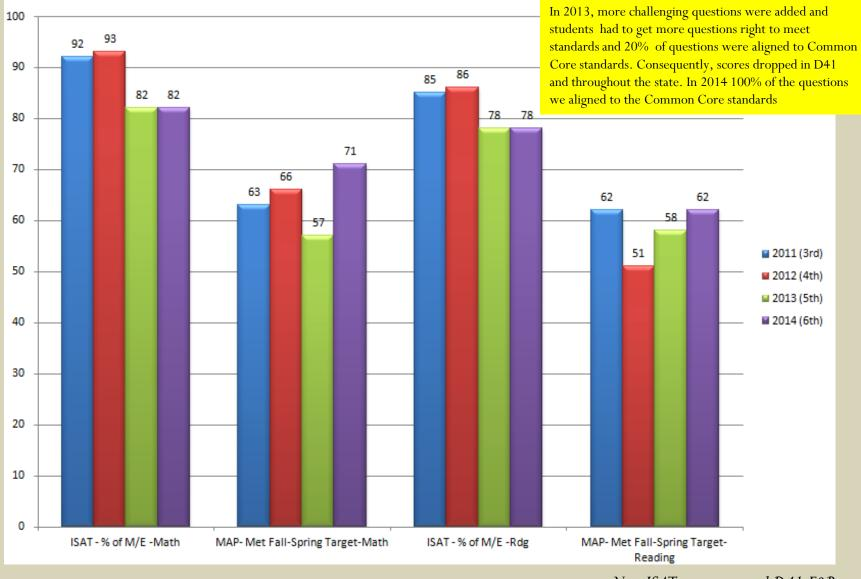
GLEN ELLYN SCHOOL DISTRICT 41

Current 6th Grade - Class of 2017



New ISAT cut scores and D41 F&P expectations were introduced in school year 2013

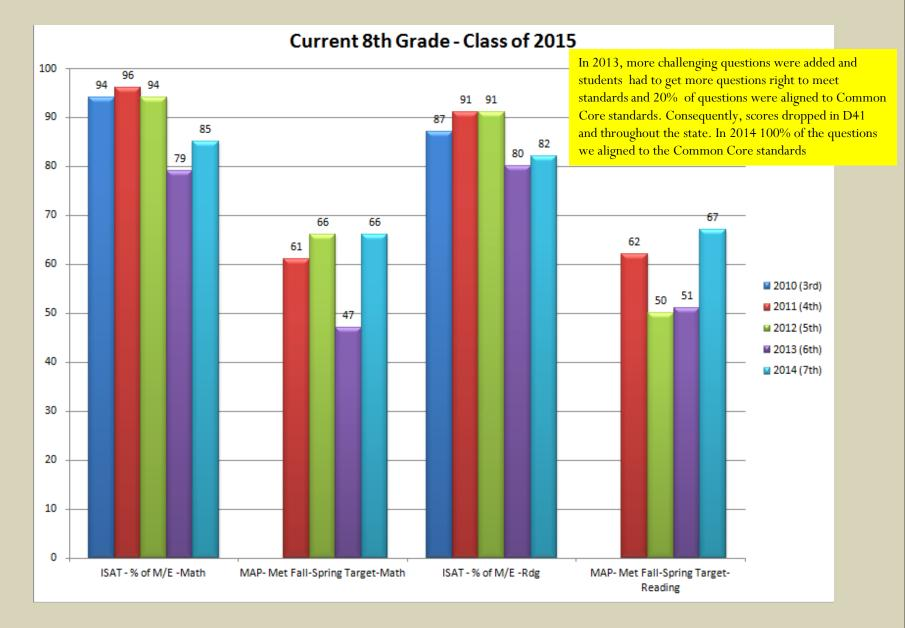
GLEN ELLYN SCHOOL DISTRICT 41



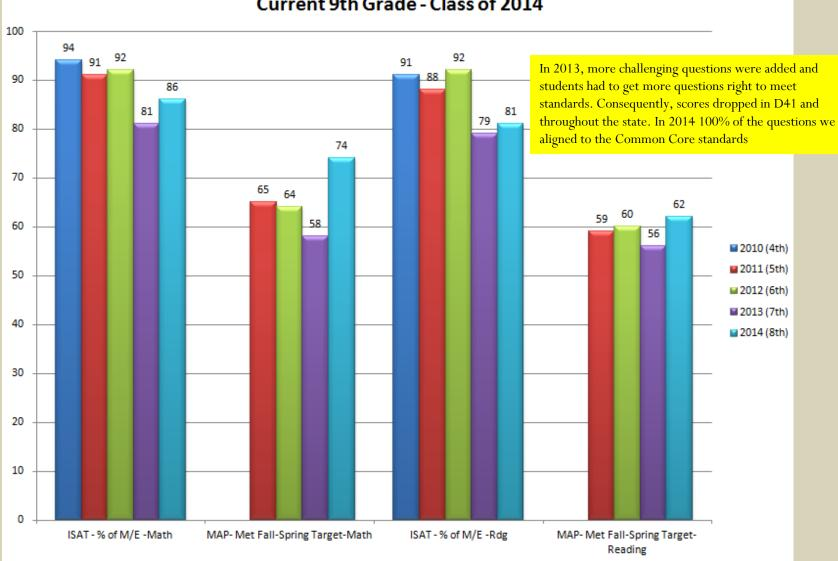
Current 7th Grade - Class of 2016

GLEN ELLYN SCHOOL DISTRICT 41

New ISAT cut scores and D41 F&P expectations were introduced in school year 2013



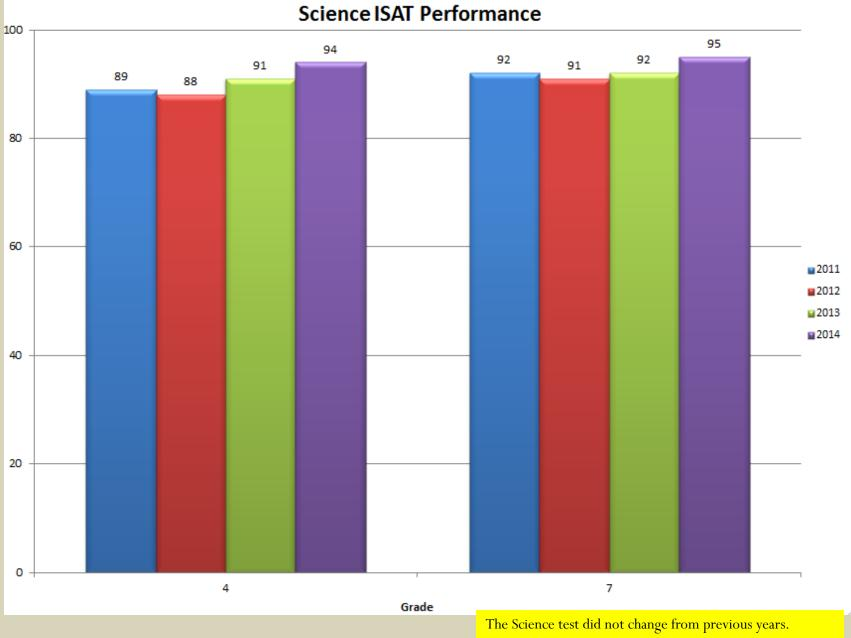
New ISAT cut scores and D41 F&P expectations were introduced in school year 2013



Current 9th Grade - Class of 2014

New ISAT cut scores and D41 F&P expectations were introduced in school year 2013

GLEN ELLYN SCHOOL DISTRICT 41



GLEN ELLYN SCHOOL DISTRICT 41

10

Closing the Achievement Gap

Demographic Profile of ISAT 2013-14 Test-takers

Race and Ethnicity		No. of Students	Read M+E	Math M+E
	White	1629	85%	90%
	Black	100	43%	49%
	Hispanic	296	51%	62%
	Asian	259	61%	77%
	Native American	5	20%	60%
	Multi-Racial/Ethnic	84	77%	87%
	Pacific Islander	1	100%	100%
	Total	2374	76%	84%

Income Status				-
	No	. of Students	Read M+E	Math M+i
	IEP	210	40%	48%
	504 Accom	68	62%	84%
	LEP	171	14%	33%
	Low Income	507	40%	53%
	Not Low Income	1867	86%	92%
	Total Income Category	2374	76%	84%

Gender				-
		No. of Students	Read M+E	Math M+E
	Female	1135	80%	84%
	Male	1239	72%	83%
	Total	237 <mark>4</mark>	76%	84%
	Total	2374	76%	84%

11

Professional Development Plan

to

Support the Implementation of D41 Model

- Professional Development Through Planning
 - March 2014, October 2014, January 2015, and February 2015 Institute Days
 - Release days during the 2013-2014 school year
 - Release days during the 2014-2015 school year (district wide and building based)
- Focus on Professional Learning Community Work
 - Supported by structures created by Team 21
 - Teams meet multiple times per week
 - Student Data
- Differentiation
 - Workshop model
 - Guided math/small group instruction supported by math specialists
 - January 2015 Institute Day Professor Patrick Shwarz
 - Ongoing support of implementation by Math and Literacy Specialists
- PBL Training
 - D41 Visit to STEM Lab and STEM Launch
 - Overview of PBL in April Introduction to 60 D41 Teachers
 - Summer Training for all Certified Teaching Staff and Administrators
 - Overview of PBL for Support Staff in October
 - Ongoing support of implementation by PBL Coaches
- Multi-Age and Teacher Specialization
 - Training on multi-age structure for all elementary teachers August 2013
 - Conducted focus groups with Level II Teachers last spring about needs
 - January-June visits to classrooms and information sharing with Level III Teachers

Monitoring Instruction & Learning

- Close the Achievement Gap
 - Minority
 - Low Income Students
 - English Language Learners
- Quarterly updates to the Board. (Next update November)
- Assessment Review: ISAT (PARCC), MAP, F&P
- Level 2 and Level 3 teacher collaboration on multiage
- Survey: 2015 survey data will be collected through the **Illinois 5Essentials Survey** as required by the Illinois State Board of Education.